Field Guides To Ensuring Voter Intent

Vol. 08

Guiding voters through the polling place

Field-researched, critical election design techniques to help ensure that every vote is cast as voters intend

The Field Guides are online at civicdesign.org/fieldguides

Field Guides To Ensuring Voter Intent

Vol. 08

Guiding voters through the polling place

Fourth edition, 2018

2

About the Field Guide series

If you could do just a few things that would make a big difference in the experiences voters and poll workers (and even candidates) have, what would those be? That's the question we tried to answer in each of the Field Guides To Ensuring Voter Intent.

Every guideline and example is based in research and practice. The guidelines come from sources ranging from the Election Assistance Commission, to the National Institute of Standards and Technology, to lots of our own research conducted alongside county and state election officials. We've tried to make each one easy to follow. You should be able to implement most of the guidelines independent of election laws or voting system technology.

- Dana Chisnell, Field Guides Editor

Field Guides To Ensuring Voter Intent

About this Field Guide

Hurricane Sandy, which struck the East Coast just before Election Day in 2012, delivered lessons and opportunities. Election officials proved just how resourceful they could be as polling places disappeared under water or were without power. The many success stories that came out of that election pointed to a few themes, one of which was about helping voters find their polling places and then make their way to voting within them. The guidelines in this Field Guide come from AIGA Design For Democracy's excellent work in Effective Designs for the Administration of Federal Elections.

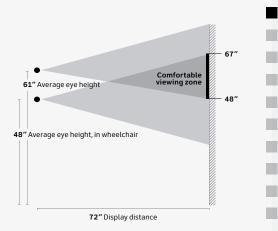
To learn more about the research behind this guide and download examples, go to civicdesign.org.

Guiding voters through the polling place

The importance of guiding voters in the polling place

Polling places can be confusing, especially during peak times when there are a lot of voters waiting to vote.

Clear, easy to find, easy to read signs can help voters move through the process smoothly, keeping lines moving and minimizing waiting time. -



No. 01

Make signs easy to read.

Hang signs at eye level for most voters.

Make sure that signs are visible from around the room. Are they behind poll workers?

Field Guides To Ensuring Voter Intent

• Identify precincts, districts, or wards clearly.

- Show voters where to line up.
- Make it easy for voters to find the scanner after marking their ballot.

Guiding voters through the polling place

9

Show traffic patterns.

No. 02

Make it easy for voters to navigate the polling place.

Where do they start? Do they have to go to several tables?

Where is the voting system for people with disabilities?



Use **blue** for general information.

CMYK value 90%, 45%, 0%, 0%

RGB value

Use **red** for voting instructions or ballot information.

CMYK value 0%, 95%, 100%, 0%

RGB value FF0000 No. 03

Use color to identify types of information.

Color and contrast help people quickly identify the purpose and content of signs.

Combine color with text or shape for accessibility.

12

Field Guides To Ensuring Voter Intent

The state of the control of the cont

Continue voting next side

instruction is placed at the end of the last column on the page.

Guiding voters through the polling place $\,$

No. 04

Be clear about actions voters must take.

For voting, make diagrams accurate to your voting system. Close-up line drawings are better than photographs.

Use icons, arrows, or symbols for meaning, not decoration.

13

Before Voter Assistance Table

After Register and get provisional

ballots here

Before Cell phones are forbidden

After Please respect other voters: use your

cell phone outside the polling place.

Before No electioneering within 100 feet of

the polling place

After You may not show, wear, or hand out

anything to support a candidate or ballot question within 100 feet of the

polling place.

No 05

Provide clear information about behavior in the polling place.

Write in active voice.

Tell voters what to do. Avoid negative (don't do) when possible.

Field Guides To Ensuring Voter Intent

icta odiacs to Ensuring voter intent

It is unlawful to remove any ballots

from the voting place. Punishable by up to 6 months in jail. #25-2430

After

16

Before

Do not remove any ballots from the polling place. It is against the

the polling place. It is against the law, and you can be punished by up to

6 months in jail. State Law 25-2430

Guiding voters through the polling place

17

No. 06

Communicate laws and regulations appropriately.

Write a heading or sentence to summarize the law. If possible, paraphrase in plain language.

Include the source of the law so others can look it up.

Work with your counsel to get legal review early.

Voting instructions

Instrucciones para votar

Voting instructions

Instrucciones para votar

Show all languages in parallel: the two languages side-by-side or stacked. Use one image for both languages. No. 07

Make it easy to read all languages.

Make it easy to compare the information between languages.

Limit signs to 2 languages.* One should be English.

* English + 2 Asian languages may also work.

20

Field Guides To Ensuring Voter Intent

Guiding voters through the polling place

21

Examples Review your ballot.

You must fill in the oval for your vote to count.

Please limit voting time to 5 minutes.

Put your phone away. Cell phones are not allowed in the polling place.

No. 08

Write in plain language.

Write short sentences.

Use simple words.

Think of the voter as "you."

Write in the positive.

Use numbers on step-by-step instructions.

Keep paragraphs short.







The Election Assistance Commission publishes icons like these in camera-ready formats. Request yours (along with Effective Designs for the Administration of Federal Elections, which has lots of other resources) at civicd.link/eacdesigns.

Use icons to reinforce instructions.

Use informational icons such as arrows and exclamation points to draw attention to important information or to help voters quickly scan dense information.

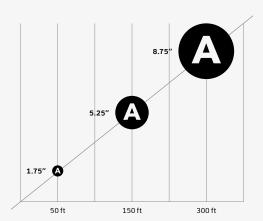
24

Field Guides To Ensuring Voter Intent

Guiding voters through the polling place

25

Type size should be made 1.75 inches larger for every 50 feet of viewing distance.



No. 10

Make the text easy to read.

Use a font large enough to be seen from a distance.

Use upper- and lowercase.

Use sans-serif fonts.

Use white space to separate items on the same sign or poster.

26	Field Guides To Ensuring Voter Intent	Guiding voters through the polling place 27
		тір Check that signs and posters are
		easy to find and read.
		Can voters:
		find the information they need?
		find the correct place to sign in?
		understand how to navigate through the polling place?
		read all signs easily?
		read information in all languages provided at the polling place?
		understand what is allowed (and not allowed) in the polling place?

Notes Notes Sield Guides To Ensuring Voter Intent Guiding voters through the pollting place 29

Who made this Guide possible?

Kickstarter contributors, including:

Stephanie Rewis Jess McMullin Whitney Hess Alec Bash Scott Berkun Jonathan Knoll Suzanne Stassevitch Lori Landesman James Spool Jennifer Pahlka Livia Labate Jascha Franklin-Hodge Mark Eberman Ginny Redish Josh Clark Jason Putorti Joe Sokohl Nicco Mele Bolt | Peters Tantek Çelik TangibleUX Karen Bachmann Keith Instone Sarah Swierenga EightShapes David Fiorito Nick Finck Stewart Bloom James Craig

Caroline Jarrett Richard Soley

With extra help from:

Sean Carmichael, videographer Adam Connor, illustrator Michelle Gray, PR Boon Sheridan, strategist Jared Spool, advisor

Special thanks

There was an amazing team behind this project: Dana Chisnell, writer and researcher Whitney Quesenbery, writer and researcher Drew Davies, book designer and researcher

Advisors

Janice C. "Ginny" Redish Joseph Lorenzo Hall Doug Chapin

And the many state and county election officials who have helped us understand how elections really work.

Supported by

macfound.org

MacArthur Foundation



democracyfund.org

More ways to read the Field Guides


Read the Field Guides on your laptop or mobile phone, in an accessible and responsive format. Or you can print from the site or download PDFs: civicdesign.org/fieldguides

Order more copies by writing to: hello@civicdesign.org

This work is licensed under a Creative Commons license (CC BY-NC-ND 3.0). You are free to share, copy, distribute and transmit the work for noncommercial purposes.

Field Guides designed by Oxide Design Co. · oxidedesign.com





Get more Field Guides

The Field Guides are online at civicdesign.org/fieldguides, where you can:

- · Read them on your computer or mobile
- · Download a PDF
- · Order printed copies



Get in touch

hello@civicdesign.org Twitter: @civicdesign civicdesign.org This work is licensed under a Creative Commons license (CC BY-NC-ND 3.0). You are free to share, copy, distribute and transmit the work for noncommercial purposes.

Field Guides To Ensuring Voter Intent are produced by Center for Civic Design and designed by Oxide Design Co.